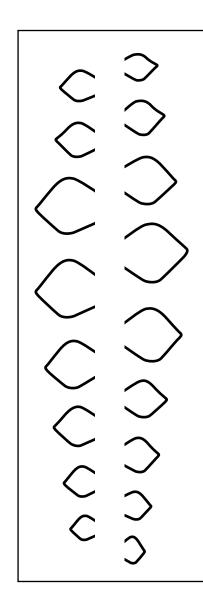
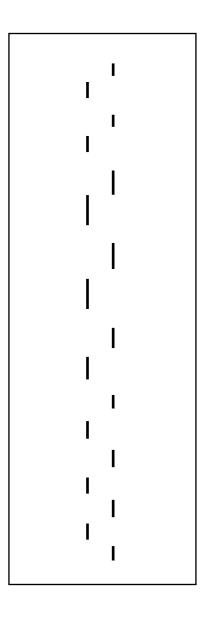
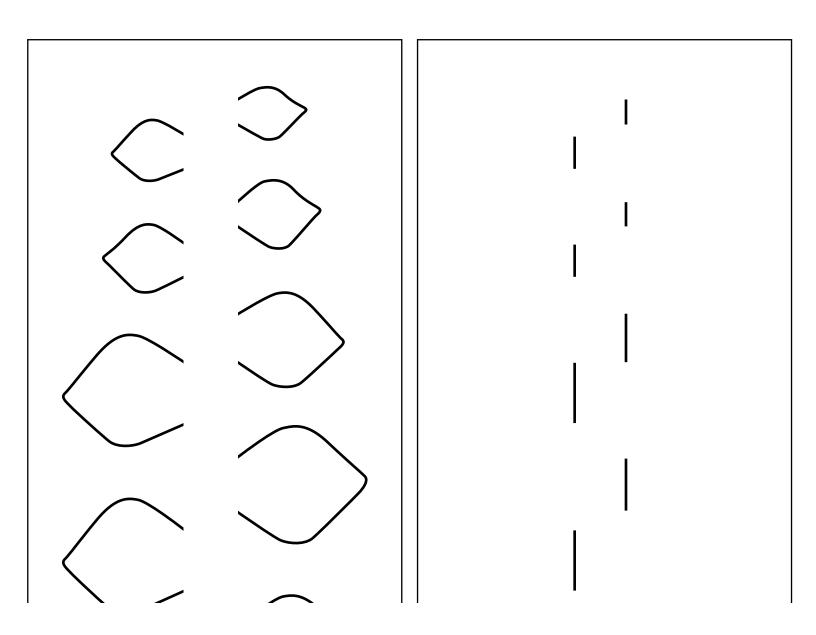
from Martha Stewart Living | www.marthastewart.com

This page serves as a reference for what your templates will look like once they're taped together. Print the templates on the following 2 pages at 100 percent, and tape them together, overlapping edges by  $\frac{1}{6}$  inch.





from Martha Stewart Living | www.marthastewart.com



from Martha Stewart Living | www.marthastewart.com

Print template at 100 percent, and cut out.

