KINDNESS ADVENT ENVELOPES

ENVELOPE INSTRUCTIONS:

1.) Fold bottom down and away from the design side.

2.) Add glue to the top of the entire folded bottom.

3.) Fold one of the sides back and affix to the glued bottom.

4.) Add glue to the folded side and affix the other side fold to it.

5.) Fold down the top but leave unglued to add corresponding Kindness Cards inside.


	TOP FOLD	
SIDE FOLD	ENVELOPE FRONT	SIDE FOLD
	BOTTOM FOLD	


















































































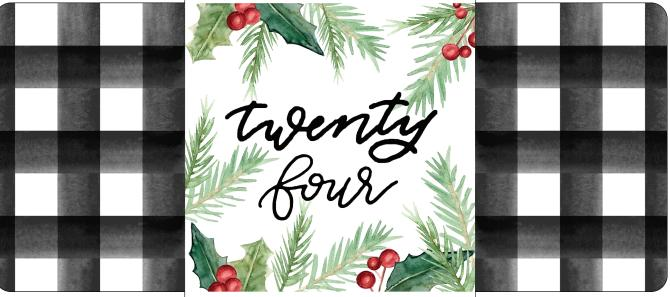




















DAY 1: pay for someone else's coffee	DAY 2: pick up any trash you see today	DAY 3: donate blankets or coats to a homeless shelter
DAY 4: leave a pile of pennies by a fountain	DAY 5: send a handwritten letter	DAY 6: put money in someone else's expiring parking meter
DAY 7: make two lunches and give one away	DAY 8: make treats for the firefighters in your town	DAY 9: donate a book to your local library

DAY 10: send a care package to a soldier	DAY 11: bake cookies and share with a group	DAY 12: volunteer at an animal shelte
DAY 13: offer to babysit for free	DAY 14: support a small business with your holiday shopping	DAY 15: hide a positive note in someone's pocket
DAY 16: leave baby wipes or diapers on the changing station in a public restroom	DAY 17: leave flowers on someone's doorstep	DAY 18: smile at someone on the street

DAY 19: pay the toll for someone behind you	DAY 20: return shopping carts at the grocery store	DAY 21: leave a generous tip
DAY 22: Donate your talents — knitting, writing, sewing skills — to a charity.	DAY 23: volunteer to wrap someone else's gifts for them	DAY 24: feed the birds
DAY 25: give a secret gift to someone you know		